# HINO

## 721 Wide Cab

# 300 Series



## **KEY FEATURES**

Pre-Collision System (PCS) including AEB & PD

Vehicle Stability Control (VSC)

Lane Departure Warning System (LDWS)

Daytime Running Lamps (DRL)

**Dual SRS Airbags** 

Reverse Camera

ECE R-29 Cab Strength Certified

Cruise Control

ADR 80/03 Emission level using Euro 5 Standard

## **KEY SPECIFICATIONS**

	6,500kg optional 4,495kg
GCM	GVM + 3,500kg
Power	
Torque	600Nm
Transmissions	6 spd Automatic
Wheelbases	3.5m, 3.8m
Max Nominal Body Length .	5.0m, 5.4m



#### **ENGINE**

Model	721 Automatic	
Engine model	Hino J05E-UJ	
Max. output (ISO Net) @ 2,600rpm	205hp / 151kW	
Max. torque (ISO Net) @ 1,500rpm	600Nm	
Max. engine RPM	2,650	
Engine compliance	ADR 80/03 using Euro 5 Standard	
Туре	Diesel, turbo & intercooled, 4 cylinder, OHC	
Combustion system	Direct injection with EGR	
Bore & stroke	112 x 130 mm	
Piston displacement	5.123L	
Fuel injection system	Electric control common rail	
Air cleaner & intake	Behind cab mounting snorkel & dry paper element	
Exhaust system	Horizontal outlet RHS	
Emission control systems	DPR & DOC after treatments	
Engine immobiliser	Equipped	

#### **TRANSMISSION & GEAR RATIOS**

Maka madal & Description	AUTOMATIC			
Make, model & Description	Hino A465 HD 6 speed	Hino A465 HD 6 speed with double overdrive		
GEAR RATIOS	1	3.742		
	2	2.003		
	3	1.343		
	4	1.000		
	5	0.773		
	6	0.634		
	Reverse	3.539		
Torque Convertor & Ratio	1.65			

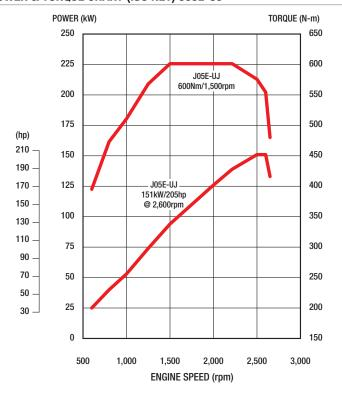
#### **PERFORMANCE**

Calculations based on 225/8017.5 tyres	721
Engine RPM @ 100 km/h	1,994
Max theoretical speed km/h	133
Gradeability tan @ GVM	60%
Rear axle ratio	4.625

#### **BRAKES**

Туре	Ventilated disc front & rear	
Control	Dual circuit VOH with power brake assist	
Disc diameter	Front 287mm & Rear 287mm	
Exhaust Brake	Equipped	
Park brake	Drum acting on transmission output shaft	

#### POWER & TORQUE CHART (ISO NET) J05E-UJ



#### **SAFETY FEATURES**

Active Safety Features				
Vehicle Stability Control	VSC	VSC Equipped		
Anti-lock Brakes System	ABS	ABS Equipped		
Pre-Collision System	PCS	Equipped		
D00:	Autonom	ous Emergency Braking	AEB	
PCS is inclusive of	Ped	destrian Detection	PD	
Traction Control	TC Equipped			
Lane Departure Warning System	LDWS	LDWS Equipped		
Reverse Camera	RC	Equipped		
Daytime Running Lamps	DRL Equipped			
Reverse Buzzer		Equipped		
Passive Safety Features				
ECE-R29 Cab Strength Certification		Equi	oped	
SRS airbags for driver & side passenger		Equi	Equipped	
SRS seatbelt pretensioner for driver & side passenger		r Equi	oped	
Shock absorbing & collapsible steering column		Equi	oped	
Door Beams (anti side intrusion)		Equi	oped	

#### **AXLE, SUSPENSION & LOAD LIMITS**

	Front Axle Type	Reverse Elliot I-beam	
F	Suspension	Taper Leaf sprg, shock absorbers & Stabiliser bar	
FRONT	Axle Limit (incl suspension)	3,100kg	
	Tyre limit	3,100kg	
	Rear Axle Model & Type	SH12 fully floating single reduction	
REAR	Suspension	Taper Leaf sprg, shock absorbers	
品	Axle Limit (incl suspension)	5,500kg	
	Tyre Limit	6,000kg	

#### **CHASSIS FRAME**

Туре	Ladder-shaped channel section side rails	
Chassis frame wheelbase variants	All	
Depth Flange Thickness in mm	210 x 70 x 5.0mm	
Chassis width (at rear)	840mm	
Tensile Strength	540 N/mm²	
Tow Hook	Equipped	

#### **WHEELS & TYRES**

Wheel type	6-Stud disc wheel (JIS type) PCD 222.25mm	
Rim size	17.5" x 6.0" Offset 113mm	
Tyre size	225/80R17.5 123/122	
Number of wheels and tyres	Seven (7) including spare	
Spare tyre carrier	Equipped	

#### **FUEL TANK & SUPPLY**

Wheelbase variants	All	
Material	Steel	
Tank Capacity	200L	
Lockable fuel cap	Equipped	
Fuel Filter	Primary, secondary & sedimenter	

#### **ELECTRICAL**

Туре	24 volt negative earth system	
Batteries	12 volt x 60 AH 55D23L x 2	
Alternator capacity	80 amp	
Starter type	24V-4.5kW	
Headlamps	Halogen	
Daytime Running Lamps (DRL's)	Equipped	
Electric horn	Equipped	
Reverse Buzzer	Equipped	

#### **STEERING**

Туре	Telescopic and Tilt adjustable steering column, recirculating ball integral power steering	
Steering Angle	Inside 44°	Outside 34°

#### **GENUINE ACCESSORY OPTIONS**

Bullbar	GPS navigation with live traffic truck spec
Chrome wheel covers	Seat covers (Wool, Canvas, Carbon)
Cameras (up to additional 3 extra)	Stone guard
Dash mat	Sunvisor
Dash Camera (DVR camera system)	Weathershields
Floor mats	

Please check with your dealer for availability, price & fitment

#### **CAB EXTERIOR**

Туре	Forward control, all steel, welded construction, torsion-bar tilt mechanism, fully trimmed	
Windscreen wipers washers	Dual wiper arms with intermittent & 2 speeds	
Grille Colour	Chrome	
Outside rearview mirrors	2 Flat type main, heated & electric control	
	2 convex spotter type, mounted below the main	
Windscreen Glass	Heat absorbing laminated glass	

#### **CAB INTERIOR**

Seating Capacity		Three (3)	
Driver's seat		2-way adjustable, urethane foam pads with suspension	
Assistant's Seat		Fixed bench, split back, urethane foam pads	
Seat Covering		Fabric cover	
	Driver's seat	3-point Lap/Sash type with ELR and pre-tensioner	
Seat belts	Assistant's seat		
	Centre seat	2-point Lap type	
SRS airbags		Driver & side passenger	
Sun visor & overhead consoles		Driver & side passenger	
Inside rearview mirror		Single centre mounted flat type	
Lighter/24 volt socket		Equipped	
Multimedia unit		6.5" LCD, HD touch screen display with DAB+AM/ FM radio, AUX input, Bluetooth 4.1, Android 6.0 CANBUS connected & Wi-Fi enabled	
Heater & Air conditioner		Equipped with 4 speed fan	
Central & remote door locking		Equipped with Immobiliser	
Power windov	/S	Equipped	
Drivers footres	st	Equipped	
Driver's seat b	pack pocket	Equipped	
Centre fold down tray		Equipped	
Cup holders		Sides of dash & centre console	
Tool kit & Jack		Equipped	
1 courtesy & 2 LED reading lights		Equipped	

#### **INSTRUMENTATION & CONTROLS**

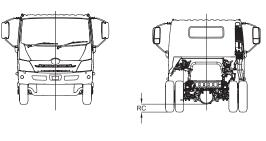
Meters & Gauges	
Speedometer	
Tachometer	
LCD Display	
Clock	
Battery warning	
Coolant	
Fuel	
ODO meter	
Steering wheel & Column controls	S
MID setting	
Cruise control settings	
Hands free phone	
Lights & Indicator	
Exhaust brake & wiper washer	

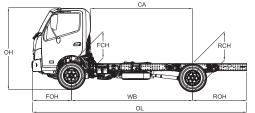
Multi Information Display (MID)		
Safety feature settings		
General information settings		
Eco driving		
DPR filter gauge		
Cruise control settings		
Dash mounted switches		
Heater & A/C controls		
LDWS off		
PCS off		
VSC off		
Headlight leveller		
Hazard lights		
DPR manual regeneration		

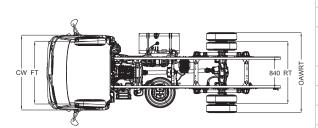
## 721 Wide Cab



#### DIMENSIONS (MM) / WEIGHTS (KG) / CAPACITIES (L)







Model Description		721 AT 3500 WIDE	721 AT 3800 WIDE	
Product Code		XJC710R-WKTQJQ3	XJC720R-WKTQJQ3	
Max Nom Body length ((WBx0.6)+CA-80)		4,955	5,435	
Wheelbase (WB)		3,500	3,800	
Overall length (OL)		6,205	6,505	
Cab Width (CW)		1,995		
Over All Width Rea	r Tyres (OAWRT)	2,135		
Overall height (OH)		2,35	55	
Cab to rear Axle ce	entre (CA)	2,935	3,235	
Front Overhang (Fo	OH)	1,135		
Rear Overhang (RO	OH)	1,57	70	
Front Chassis Heig	ht (FCH)	750		
Rear Chassis Heigh	ht (RCH)	830		
Road Clearance (R	C)	215		
Front Track (FT)		1,655		
Rear Track (RT)		1,660		
Turning Cirolo	Kerb to Kerb	12,600	13,600	
Turning Circle	Wall to Wall	14,000	15,000	
Indicative chassis	mass-kg (STD tools,	10 litres of fuel, spare tyre & subject to	o a +/- 3% tolerance	
Total		2,730	2,740	
Front		1,845	1,860	
Rear		885	880	
Ctandard Datings	GVM	6,50	00	
Standard Ratings	GCM	10,000		
Ontional Datin	GVM	4,49	95	
Optional Ratings	GCM	7,995		

Drawings are for reference only to the table. For specific layouts please refer to the Body Mounting Manual drawings.

#### WARRANTY

New vehicle warranty period

Light Duty Model	Axle configuration	Standard warranty (whichever comes first)	Cab corrosion perforation
300 Series	4 x 2	3 years or 100,000km	36 months

Battery warranty - 12 months from date of delivery  $^\star$  For conditions, refer to the Hino Parts & Service warranty brochure

Genuine parts or accessories warranty – 3 years unlimited kilometres when fitted by an authorised Hino dealer \*











#### **DISCLAIMER**

Important notice — Hino Trucks are distributed in Australia by Hino Motor Sales Australia Pty Ltd A C N 064 989 724. All efforts have been made to ensure the information contained in this brochure was correct at time of printing or uploading. Hino Motor Sales Australia Pty Ltd reserves the right to alter any details of the specifications and equipment without notice. Hino in so far as it is permitted by law to do so, shall not be liable in any way as a result of any reliance placed by any person on anything contained in this brochure. You should therefore check with your authorised Hino dealer at the time of ordering your motor vehicle to ensure that colour, specifications, equipment, design features and options are available for the vehicle you are ordering. Please note that some options may only be available in combination with others. Authorised Hino dealers will on request provide up to date information on all accessories, design features, prices & availability.